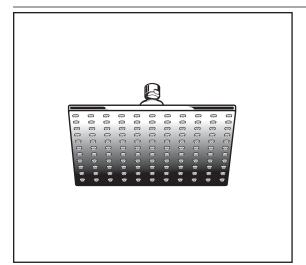
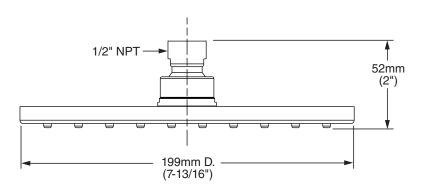


SHOWER SYSTEMS SQUARE RAIN SHOWERHEAD



MODEL NUMBER:

☐ 1660.688 8" Square Rain Showerhead Only



GENERAL DESCRIPTION:

8" rain showerhead. Brass construction. Drenching rain spray pattern. Includes pressure compensating flow control device. Brass ball joint. Easy clean spray nozzles. 1/2" NPT connection. 2.5gpm/9.5L/min. maximum flow rate.

PRODUCT FEATURES:

Drenching Rain Spray Pattern: Gives the user a drenching shower similar to a rain downpour.

Brass Construction: Durable. Easy to clean. Ideal for prolonged contact with water.

Pressure Compensating Flow Control Device: Provides consistent flow over a wide pressure range.

Easy Clean Spray Nozzles: Easily clean lime and calcium buildup. Nozzles will not clog.

SUGGESTED SPECIFICATION

Showerhead shall have rain spray pattern and brass ball joint. Showerhead shall have a pressure compensating control device. Fitting shall be American Standard Model # 1660.688.___.

© 2013 AS America Inc.

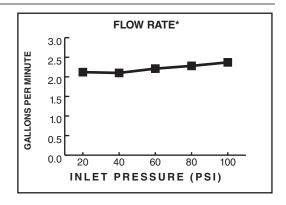


SHOWER SYSTEMS SQUARE RAIN SHOWERHEAD

CODES AND STANDARDS

These products meet or exceed the following codes and standards:

ASME A112.18.1 CSA 125.1



		Finish Options	
Product		Polished Chrome	PVD Satin Nickel
Number	Description	002	295
1660.688	8" Square Rain Showerhead Only		

Showerhead Accessories			
Product Number	Description		
1660.103	3" Ceiling Mount Shower Arm		
1660.186	6" Ceiling Mount Shower Arm		
1660.190	12" Ceiling Mount Shower Arm		
1660.194	12" Wall Mount Right Angle Shower Arm		
1660.118	18" Wall Mount Right Angle Shower Arm		
1660.191	Square Shower Arm Escutcheon		

© 2013 AS America Inc. Revised 10/13